# Majestic Select Partners Global Income Fund

**JUNE 30, 2024** 

#### **Fun Facts**

One of the ways we compare the relative merits of bond investments is through something called a credit spread, which compares the interest we receive on a corporate bond versus a safer government bond. We should expect a corporate bond to pay a higher interest rate because there is more risk involved than with a government bond. Credit spreads are very low right now, suggesting we are not being well compensated for taking extra risk with corporate bonds. We know a Lexus is nicer than a Toyota. But how much nicer we consider it to be is important to determine whether it's worth the higher price tag.

The Bank of Canada cut interest rates in June for the first time in several years. What does this mean going forward? It's hard to know. There have been past examples of rate cuts that ended quite abruptly, while other periods experienced several ensuing rate cuts. Some periods of rate cuts have moved quickly and some slowly. Some have coincided with economic weakness and others have not. We believe the path for interest rates is most likely lower, but we are certainly not certain about this.

### **Transaction Summary**

### None.

"Life moves pretty fast. If you don't stop and look around once in a while, you could miss it." - Ferris Bueller

## Holdings Snapshot

1.2%

Credit spread of BBB corporate bonds vs. government bonds, very low by historical standards.

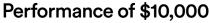
2.9%

Current Canadian CPI, a measure of inflation within the Bank of Canada's target range.



### Majestic Select Partners Global Income Fund

**JUNE 30, 2024** 





Past performance is not indicative of future returns.

### **Complete Holdings**

Holdings	Weight (%)
PIMCO Monthly Income	20.3
BMO World Bond	19.9
PH&N Total Return Bond Fund	18.2
BMO Aggregate Bond ETF	14.0
Canso Corporate Value Bond	10.4
Cortland Credit Strategies	3.7
BMO Long-Term US Treasury ETF	3.5
Ninepoint Alternative Income Fund	2.7
BMO Long Federal Bond ETF	2.6
PH&N High Yield Bond Fund	2.2
Dynamic Credit Absolute Return	2.0
Cash	0.7

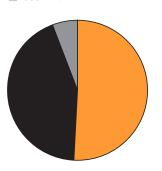
The issuer breakdown, complete holdings and geographic breakdown represent a snapshot of the fund's investments as of the date of this report. The fund's investments may change over time.



#### Issuer Breakdown

■ Government 48% ■ Corporate 45%

Cash 7%



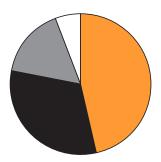
### Geographic Breakdown

Canada 45%

■ US 29%

■ International 19%

☐ Cash 7%





clientexperience@verecan.com 1-800-782-2345 | verecan.com This document is for information purposes only and is not intended as a recommendation, an offer, or solicitation for the purchase or sale of any securities. The information provided here is an overview for the convenience of sharing with the clients of Verecan Capital Management Inc. and is not intended to be comprehensive, so it shouldn't be solely relied upon. Any investment in a Fund is subject to risk. If you have questions or require a more detailed understanding of these risks, please discuss with your Verecan Capital Management advisor and/or consult the offering memorandum of the Fund.

The content in this document offers general information about the Fund, but it's essential to note that this information may change or be adjusted to match the Fund's operating environment. The information in this document should not be considered legal, tax, investment, financial or other professional advice and should only be used in conjunction with a discussion with your Verecan advisor. This will ensure that your own circumstances have been considered properly and that action is taken on the latest available information. The information contained herein has been obtained from sources believed to be reliable at the time obtained but Verecan cannot guarantee its accuracy or completeness. Past performance does not guarantee future returns, and conclusions or opinions expressed here do not ensure future events or performance.

This information is intended for individuals residing in provinces where Verecan Capital Management Inc. is registered as a Portfolio Manager.